

Remote Control Valve



Specifications

Sizes: 1-3 inch Threaded

End Details: 125 ASA B16.1

Pressure Rating: 125 Class-175 psi Max.

Temperature Range: Water : 125°F Max.

Petroleum Products:

-40°F to 125°F Max

Material Specification

Main Body and Cover: Cast Iron ASTM A-48

Epoxy Coating Standard

Main Valve Trim: Delrin (DuPont 500) with

Bronze seat (ASTM B-61)

Spring: Stainless Steel AISI 302
Diaphragm and Disc: Buna-N® Synthetic Rubber

- · Packless design--no lubrication
- Precisely engineered--close drip-tight
- · Full line-sized opening--low flow resistance
- No internal or external orifice
- Diaphragm is fully supported for longer life
- Movable parts & seat ring replaceable without removing valve from line
- NSF/ANSI 61 Fusion Bonded Epoxy Coating

The Cla-Val Model 7100 Valve is a diaphragm actuated, hydraulically operated valve designed for low original cost and long life. Simple, rugged construction allows the 7100 to perform dependably under the most severe operating conditions. Its compact design makes it easy to install.

The 7100 Valve is ideal for any application where the need is for On-Off control, the controlling medium of which is usually the liquid itself, passing through a remote control. The control pressure, when applied against the flexible diaphragm, produces a drip-tight seal between the valve disc and its seat. In the open position, the diaphragm assembly lifts to provide full flow.

The 7100 Valve provides all the advantages of an automatic control valve at a cost comparable to manual valves of the same size and quality.

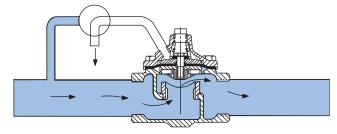
Purchase Specification

Valve shall be full line size, diaphragm actuated. It shall be hydraulically operated by employing the fluid flowing through it to open as well as close the valve. The diaphragm shall be fabricated of nylon reinforced synthetic rubber, and shall be fully supported in both the open and closed positions and not be used as a disc or seating element. There shall be no packing glands, internal orifice, or continuous bleeding. The body and cover shall be NSF/ANSI 61 Fusion Bonded Epoxy

Coated inside and out.

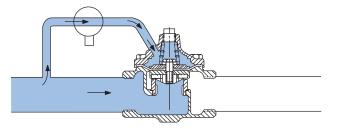
The disc shall be synthetic rubber and have a cross section retained on 31/2 sides. The disc shall close drip-tight against the valve seat. The seat ring shall be replaceable and all necessary repairs shall be possible without removing valve from the line. Valve shall be similar in all respects to the Model 7100 Valve as manufactured by Cla-Val, Newport Beach, California, or approved equal.

Principle of Operation



VALVE OPEN

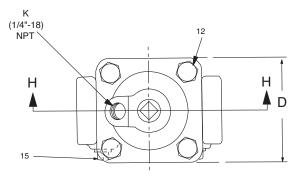
When pressure in diaphragm chamber is relieved to a zone of lower pressure (usually atmosphere) the line pressure at the valve seat opens the valve.



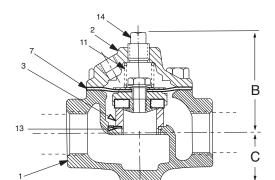
VALVE CLOSED

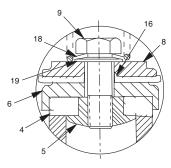
When pressure from the valve inlet (or an equivalent independent operating pressure) is applied to the diaphragm chamber the valve closes drip-tight.

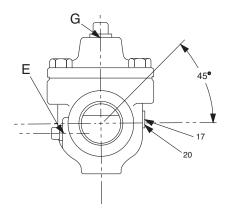
Dimensions



Valve Size (Inches)	1	1 1/4	1 1/2	2	21/2	3
A 125 Threaded	4.13	5.25	5.25	6.50	7.38	8.25
B Maximum	3.00	4.00	4.00	4.88	5.50	6.13
С	1.50	1.88	1.88	2.50	3.00	3.00
D	3.00	4.00	4.00	4.88	5.75	6.50
E NPT	0.25	0.25	0.25	0.38	0.38	0.38
G NPT	0.38	0.50	0.50	0.50	0.50	0.50
K NPT	0.25	0.25	0.25	0.25	0.25	0.25







Liquid Volume Displaced from Diaphragm Chamber when Valve Opens

Valve Size	Displacement
1"	.0034 Gals.
1 1/4" & 1 1/2"	.0045 Gals.
2"	.020 Gals.
2 1/2"	.035 Gals
3"	.055 Gals.

Lower inlet pressure will have slightly less capacity -- Higher pressure slightly more due to diaphragm flexibility

Parts List

Item No.	Description C	Qty.
1.	Body	1
2.	Cover	1
3.	Seat	1
4.	Disc	1
5.	Guide, Disc	1
6.	Retainer Disc	1
7.	Diaphragm	1
8.	Washer, Diaphragm	1
9.	Bolt, Stem	1
10.	Nut, Hex	1
11.	Spring	1
12.	Bolt Hex Hd.	4
13.	O-Ring	1
14.	Plug, Pipe	1
15.	Plug, Pipe	1
16.	O-Ring	1
17.	Screw Drive	2
18.	Washer, Bellville	1
19.	Washers	1
20.	Nameplate	1

When Ordering, Please Specify

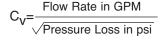
- 1. Catalog No.7100
- Valve Size
- 3. Number of valves required

Variations Available

Catalog No.	Description of Variable
7100 KH	Equipped with heavy spring
7100 KR	7100KH arranged for reverse flow
	Equipped with extra heavy spring

Flow Characteristics

The clean, full-throated design of the Model 7100 VALVE provides minimum pressure loss and optimum C_V factors for all valve sizes.



Valve Size	C _V Factor	Pressure Loss in psi With Valve Wide Open													
1"	13	.14	.6	1.3	2.3	5.1	9.2	14.5	21.						
1 1/4"	23		.18	.42	.74	1.7	3.0	4.7	6.7	12.0	18.8				
1 1/2"	25		.17	.38	.66	1.5	2.7	4.2	6.0	10.5	16.8				
2"	46				.19	.4	.8	1.2	1.7	3.0	4.7	10.5	18.8		
2 1/2"	72					.17	.4	.5	.7	1.3	1.9	4.4	7.6	17.0	
3"	106						.14	.2	.3	.6	.9	2.0	3.5	8.0	14.5
		5	10	15	20	30	40	50	60	80	100	150	200	300	400
		Flow of Water Gallons Per Minute													

CLA-VAL

1701 Placentia Avenue · Costa Mesa, CA 92627

800-942-6326 • Fax: 949-548-5441 • Web Site: cla-val.com • E-mail: info@cla-val.com



CLA-VAL CANADA 4687 Christie Drive Beamsville, Ontario Canada L0R 1B4 905-563-4963 E-mail sales@cla-val.ca CLA-VAL EUROPE Chemin des Mésanges 1

CH-1032 Romanel/ Lausanne, Switzerland Phone: 41-21-643-15-55 E-mail: cla-val@cla-val.ch CLA-VAL UK Dainton House, Goods Station Road Tunbridge Wells

Kent TN1 2 DH England Phone: 44-1892-514-400 E-mail: info@cla-val.co.uk

CLA-VAL FRANCE Porte du Grand Lyon 1

ZAC du Champ du Périer France - 01700 Neyron Phone: 33-4-72-25-92-93 E-mail: cla-val@cla-val.fr

CLA-VAL PACIFIC 45 Kennaway Road Woolston, Christchurch, 8023 New Zealand Phone: 64-39644860 www.cla-valpacific.com E-mail: info@cla-valpacific.com